The AMOC in CMIP6 Models

Wilbert Weijer, Wei Cheng, Yemi Garuba, Balu Nadiga, and Aixue Hu

HIRAT

October 14, 2020

Office of Science





U.S. DEPARTMENT OF







Atlantic Meridional Overturning Circulation (AMOC)



- How well do CMIP6 models represent AMOC?
 Compare with RAPID/SAMBA arrays
- What do CMIP6 models predict for AMOC decline in 21st century?

The Experiments

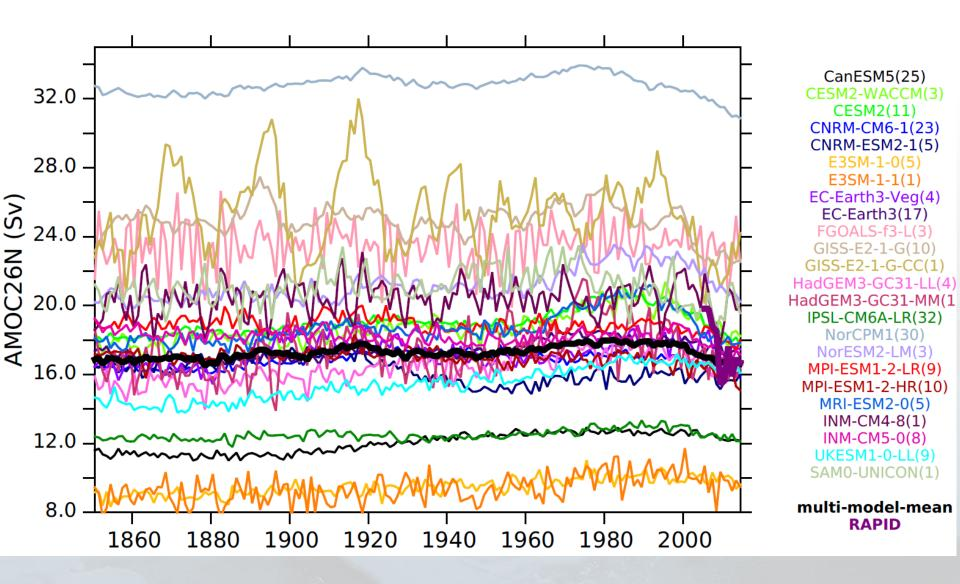


- Historical
 - 1850-2014
 - 'Observed' GHG + aerosol forcing
- 4 Tier-I Shared Socioeconomic Pathways (SSPs)
 - SSP1-2.6
 - SSP2-4.5
 - SSP3-7.0
 - SSP5-8.5
- 27 models provided AMOC for historical
- 18 models provided AMOC for SSPs

| Model | Modeling center | Key reference |
|-----------------|---------------------|--|
| ACCESS-CM2 | CSIRO-ARCCSS | Bi et al. (2013) ^a |
| ACCESS-ESM1-5 | CSIRO | Law et al. (2017); Ziehn et al. (2017) |
| CanESM5 | CCCma | Swart et al. (2019a) |
| CESM2 | NCAR | Danabasoglu et al. (2020) |
| CESM2-WACCM | NCAR | Danabasoglu et al. (2020) |
| CNRM-CM6-1 | CNRM-CERFACS | Voldoire et al. (2019) |
| CNRM-CM6-1-HR | CNRM-CERFACS | Voldoire et al. (2019) |
| CNRM-ESM2 | CNRM-CERFACS | Séférian et al. (2019) |
| E3SM-1-0 | E3SM Project | Golaz et al. (2019) |
| E3SM-1-1 | E3SM Project | Golaz et al. (2019) |
| EC-Earth3 | EC-Earth Consortium | Hazeleger et al. (2012) ^a |
| EC-Earth3-Veg | EC-Earth Consortium | Hazeleger et al. (2012) ^a |
| FGOALS-f3-L | CAS | He et al. (2019) |
| GISS-E2-1-G | NASA-GISS | Schmidt et al. (2014)ª |
| GISS-E2-1-G-CC | NASA-GISS | Schmidt et al. (2014) ^a |
| HadGEM3-GC31-LL | MOHC | Kuhlbrodt et al. (2018) |
| HadGEM3-GC31-MM | MOHC | Williams et al. (2018) |
| INM-CM4-8 | INM | Volodin et al. (2018) |
| INM-CM5-0 | INM | Volodin et al. (2017) |
| IPSL-CM6A-LR | IPSL | Dufresne et al. (2013) ^a |
| MPI-ESM1-2-LR | MPI | Mauritsen et al. (2019) |
| MPI-ESM1-2-HR | MPI | Müller et al. (2018) |
| MRI-ESM2-0 | MRI | Yukimoto et al. (2019) |
| NorCPM1 | NCC | Counillon et al. (2016) |
| NorESM2-LM | NCC | Bentsen et al. (2013) ^a |
| SAM0-UNICON | SNU | Park et al. (2019) |
| UKESM1-0-LL | монс | Sellar et al. (2019) |

Time Series: AMOC @26N

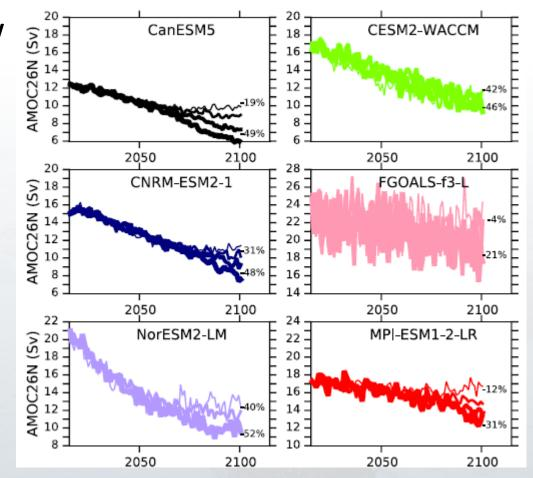




Future AMOC Behavior

HILAT RASM

- Models almost show no difference in response to different SSP scenarios through 2060!
 - 21st Century AMOC decline is already committed

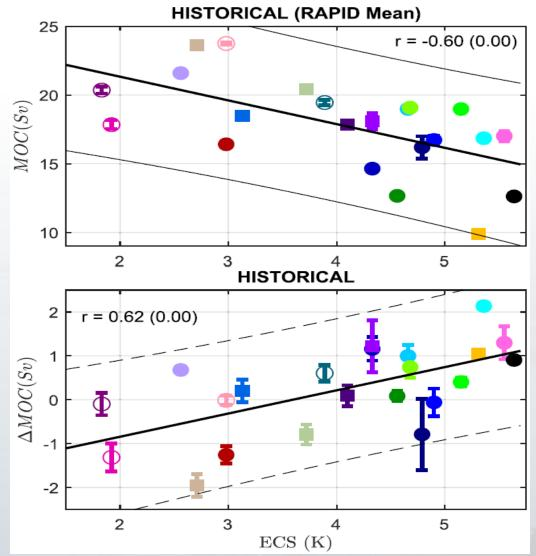


From thin to thick: SSP126, SSP245, SSP370, SSP 585

Relationship: AMOC vs. ECS



- Relationship between mean AMOC and Effective Climate Sensitivity
 - Weak sensitivity ↔ strong AMOC
- But also, link between ECS and AMOC trends
 - Low (high) ECS models have negative (positive) trend over historical period



Conclusions



- Multi-model mean AMOC is close to observations
 - But models still have huge spread
- Much of 21st century decline already committed
 - Almost no sensitivity to SSP scenario until 2060
- Significant relationships between ECS and mean AMOC strength and 21st century decline